



International Center for Computational Logic

KNOWLEDGE GRAPHS

Lecture 13: Centrality

Markus Krötzsch **Knowledge-Based Systems**

TU Dresden, 18th Jan 2022

For the most current version of this course, see

How to find important nodes?

Query languages provide many ways to find relevant (tuples of) vertices in a graph.

But many applications require us to order them, with the most "important" ones on top.

How to find important nodes?

Query languages provide many ways to find relevant (tuples of) vertices in a graph.

But many applications require us to order them, with the most "important" ones on top.

Possible Solution: use query to order results by stored or computed values, e.g.:

- Wikidata's SPARQL endpoint includes the number of Wikimedia pages associated with any entity (property wikibase:sitelinks). This is a useful metric to estimate an item's importance across communities.
- Aggregation can compute metrics, e.g., films that won the biggest total number of awards might be most important.

How to find important nodes?

Query languages provide many ways to find relevant (tuples of) vertices in a graph.

But many applications require us to order them, with the most "important" ones on top.

Possible Solution: use query to order results by stored or computed values, e.g.:

- Wikidata's SPARQL endpoint includes the number of Wikimedia pages associated with any entity (property wikibase:sitelinks). This is a useful metric to estimate an item's importance across communities.
- Aggregation can compute metrics, e.g., films that won the biggest total number of awards might be most important.

This approach is highly application-dependent and limited to notions of importance that are easy enough to obtain for interactive querying.

Are there more general ways of finding "important" vertices in a graph?

(We might then pre-compute some such measures so queries can use them.)

Markus Krötzsch, 18th Jan 2022

Problem:

Network analysis and Centrality

Network analysis has developed methods for finding the most important vertices in a graph (usually unlabelled; either directed or undirected).

 \sim vertex importance based on the structure of such graphs is called centrality

Example 13.1: Networks arise in many areas:

- transportation networks
- communication networks (esp. the Internet)
- link networks (esp. the Web, but also, e.g., citation networks)
- social networks (Twitter, Facebook, ...)
- networks that mirror chemical reactions or biological processes
- ...

Any network can be stored as (part of) a knowledge graph, so network analysis methods are relevant to KG analysis.

Different types of networks lead to different notions of centrality.

Different types of networks lead to different notions of centrality.

Some considerations:

 Many networks can be considered to describe a flow of something (goods, information, readers, credibility, ...)

Different types of networks lead to different notions of centrality.

- Many networks can be considered to describe a flow of something (goods, information, readers, credibility, ...)
- A node might be "important" if a lot flows from it (in a supply chain), to it (in a network of links), or through it (in a communication network)

Different types of networks lead to different notions of centrality.

- Many networks can be considered to describe a flow of something (goods, information, readers, credibility, ...)
- A node might be "important" if a lot flows from it (in a supply chain), to it (in a network of links), or through it (in a communication network)
- Flow might be modelled by (weighted) paths, possibly factoring in their length and/or number

Different types of networks lead to different notions of centrality.

- Many networks can be considered to describe a flow of something (goods, information, readers, credibility, ...)
- A node might be "important" if a lot flows from it (in a supply chain), to it (in a network of links), or through it (in a communication network)
- Flow might be modelled by (weighted) paths, possibly factoring in their length and/or number
 - Only some paths might be of interest (shortest paths, vertex-simple paths, edge-simple paths, one-step paths, ...)

Different types of networks lead to different notions of centrality.

- Many networks can be considered to describe a flow of something (goods, information, readers, credibility, ...)
- A node might be "important" if a lot flows from it (in a supply chain), to it (in a network of links), or through it (in a communication network)
- Flow might be modelled by (weighted) paths, possibly factoring in their length and/or number
 - Only some paths might be of interest (shortest paths, vertex-simple paths, edge-simple paths, one-step paths, ...)
 - Paths might be more important if they pass through important nodes (either based on a given prior notion of importance, or recursively)

Different types of networks lead to different notions of centrality.

- Many networks can be considered to describe a flow of something (goods, information, readers, credibility, ...)
- A node might be "important" if a lot flows from it (in a supply chain), to it (in a network of links), or through it (in a communication network)
- Flow might be modelled by (weighted) paths, possibly factoring in their length and/or number
 - Only some paths might be of interest (shortest paths, vertex-simple paths, edge-simple paths, one-step paths, ...)
 - Paths might be more important if they pass through important nodes (either based on a given prior notion of importance, or recursively)
- In knowledge graphs, the importance of edges and nodes may also depend on more complex features (e.g., edge or vertex labels), and some edges/vertices might be ignored altogether

Degree centrality

A primitive form of centrality restricts to incoming/outgoing paths of length one:

Definition 13.2: The in-degree centrality of a directed graph is given by the indegree of each node. The out-degree centrality and the degree centrality (for undirected graphs) are defined analogously.

Degree centrality

A primitive form of centrality restricts to incoming/outgoing paths of length one:

Definition 13.2: The in-degree centrality of a directed graph is given by the indegree of each node. The out-degree centrality and the degree centrality (for undirected graphs) are defined analogously.

Example 13.3: Degree centrality can easily be computed in queries using counting aggregates, and we have used variants of this idea in examples before (for a specific property/relationship type of our labelled graph). The count of Wikimedia sites in Wikidata's wikibase:sitelinks is a pre-computed degree centrality.

Degree centrality

A primitive form of centrality restricts to incoming/outgoing paths of length one:

Definition 13.2: The in-degree centrality of a directed graph is given by the indegree of each node. The out-degree centrality and the degree centrality (for undirected graphs) are defined analogously.

Example 13.3: Degree centrality can easily be computed in queries using counting aggregates, and we have used variants of this idea in examples before (for a specific property/relationship type of our labelled graph). The count of Wikimedia sites in Wikidata's wikibase:sitelinks is a pre-computed degree centrality.

Advantages: easy to compute, easy to update, easy to understand

Disadvantages: considers only direct neighbourhood, easy to manipulate

The Random Walker

We can model "flow" in a network by asking where a particular "thing" that moves randomly across the network would likely end up

The Random Walker

We can model "flow" in a network by asking where a particular "thing" that moves randomly across the network would likely end up

Random Walk:

- A walk may start at any node of the network with some probability (default assumption: the same uniform probability for each starting point)
- In each step, the walk may continue along any edge, in the direction of edges if the network is directed with some probability (default assumption: the same uniform probability for each choice of edge)

Idea: centrality of a node could be measured by the probability of a random walker being in that location after a large number of steps

The Random Walker

We can model "flow" in a network by asking where a particular "thing" that moves randomly across the network would likely end up

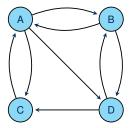
Random Walk:

- A walk may start at any node of the network with some probability (default assumption: the same uniform probability for each starting point)
- In each step, the walk may continue along any edge, in the direction of edges if the network is directed with some probability (default assumption: the same uniform probability for each choice of edge)

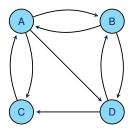
Idea: centrality of a node could be measured by the probability of a random walker being in that location after a large number of steps

How can we compute this?



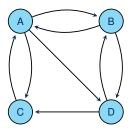


	А	В	С	D
Α	0	1/2	1	0
В	1/3	0	0	1/2
С	1/3	0	0	1/2
D	1/3	1/2	0	0



Initial probability: (for being in location [A, B, C, D]) [1/4, 1/4, 1/4, 1/4]

	А	В	С	D
Α	0	1/2	1	0
В	1/3	0	0	1/2
С	1/3	0	0	1/2
D	1/3	1/2	0	0

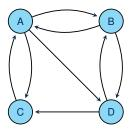


Initial probability: (for being in location [A, B, C, D]) $\label{eq:alpha} [1/4, 1/4, 1/4, 1/4]$

Doing one step:

Probability of being in A becomes:

	А	В	С	D
Α	0	1/2	1	0
В	1/3	0	0	1/2
С	1/3	0	0	1/2
D	1/3	1/2	0	0



Initial probability: (for being in location [A, B, C, D]) [1/4, 1/4, 1/4, 1/4]


Doing one step:

Probability of being in A becomes:

1/4 * 0 + 1/4 * 1/2 + 1/4 * 1 + 1/4 * 0 = 3/8,

i.e., $\sum_{N \in \{A,B,C,D\}} \Pr(\text{being in } N) * \Pr(\text{walking from } N \text{ to } A)$

	А	В	С	D
Α	0	1/2	1	0
В	1/3	0	0	1/2
С	1/3	0	0	1/2
D	1/3	1/2	0	0



Transition matrix:

	А	В	С	D
Α	0	1/2	1	0
В	1/3	0	0	1/2
С	1/3	0	0	1/2
D	1/3	1/2	0	0

Initial probability: (for being in location [A, B, C, D]) [1/4, 1/4, 1/4, 1/4]

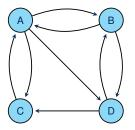
Doing one step:

Probability of being in A becomes:

1/4 * 0 + 1/4 * 1/2 + 1/4 * 1 + 1/4 * 0 = 3/8,

i.e., $\sum_{N \in \{A,B,C,D\}} \Pr(\text{being in } N) * \Pr(\text{walking from } N \text{ to } A)$

Using the same idea for the other cases, we get $[3/8, 5/24, 5/24, 5/24] \approx [0.38, 0.21, 0.21]$



Transition matrix:

	А	В	С	D
Α	0	1/2	1	0
В	1/3	0	0	1/2
С	1/3	0	0	1/2
D	1/3	1/2	0	0

Initial probability: (for being in location [A, B, C, D]) [1/4, 1/4, 1/4, 1/4]

Doing one step:

Probability of being in A becomes:

1/4 * 0 + 1/4 * 1/2 + 1/4 * 1 + 1/4 * 0 = 3/8,

i.e., $\sum_{N \in \{A,B,C,D\}} \Pr(\text{being in } N) * \Pr(\text{walking from } N \text{ to } A)$

Using the same idea for the other cases, we get [3/8,5/24,5/24] $_{\approx[0.38,\,0.21,\,0.21,\,0.21]}$

Further steps:

. . .

We can continue with this approach to get: $[15/48, 11/48, 11/48, 11/48] \approx [0.31, 0.23, 0.23, 0.23]$ $[11/32, 7/32, 7/32, 7/32] \approx [0.34, 0.22, 0.22, 0.22]$ $[21/64, 43/192, 43/192] \approx [0.33, 0.22, 0.22, 0.22]$

Does the iterative process in the example converge to some limit?

Does the iterative process in the example converge to some limit?

Yes, it actually does, with the limit being [1/3, 2/9, 2/9, 2/9] = [0.333..., 0.222..., 0.222...]

Does the iterative process in the example converge to some limit?

Yes, it actually does, with the limit being [1/3, 2/9, 2/9, 2/9] = [0.333..., 0.222..., 0.222...]

What characterises this limit?

Does the iterative process in the example converge to some limit?

Yes, it actually does, with the limit being [1/3, 2/9, 2/9, 2/9] = [0.333..., 0.222..., 0.222...]

What characterises this limit?

Written as a column vector, it is the unique vector \mathbf{v} such that

$\mathbf{M}\mathbf{v} = \mathbf{v}$

where \mathbf{M} is the transition matrix. Indeed, matrix multiplication is exactly the operation we iteratively applied in the example.

Does the iterative process in the example converge to some limit?

Yes, it actually does, with the limit being [1/3, 2/9, 2/9, 2/9] = [0.333..., 0.222..., 0.222...]

What characterises this limit?

Written as a column vector, it is the unique vector v such that

$\mathbf{M}\mathbf{v} = \mathbf{v}$

where \mathbf{M} is the transition matrix. Indeed, matrix multiplication is exactly the operation we iteratively applied in the example.

Definition 13.4: Given a square matrix **M** of real values, a (right) eigenvector of **M** is a (column) vector **v** that is not the zero vector and for which there is a real number λ such that $\mathbf{M}\mathbf{v} = \lambda \mathbf{v}$. In this case, λ is called an eigenvalue of **M**.

The emerging centrality criterion is called eigenvector centrality.

Markus Krötzsch, 18th Jan 2022

Knowledge Graphs

Eigenvector centrality

Note: If we multiply an eigenvector by a non-zero scalar, we get another eigenvector for the same eigenvalue. A common approach is to normalise (positive) eigenvectors so that their sum is 1, and components can be interpreted as probabilities.

Of course, there can also be completely different eigenvectors for different eigenvalues.

To define a centrality measure, we still need some guarantees:

- a well-defined specific eigenvector among all possible ones (scaling is acceptable, since we only need the relative importance of nodes)
- where all components of the vector should be non-negative (interpreting mixed sign components as "importance" would seem strange)
- and which can be computed in a practical fashion (maybe using iteration as in the example)

Thankfully, we will find that all of these issues are resolved in many common cases.

Markus Krötzsch, 18th Jan 2022

Definition 13.5: Every $n \times n$ matrix **M** of non-negative real numbers gives rise to a directed graph $G_{\mathbf{M}}$ that has *n* vertices and an edge $v_i \rightarrow v_j$ if and only if $\mathbf{M}_{ij} > 0$. **M** is irreducible if $G_{\mathbf{M}}$ is strongly connected.

Example 13.6: Any stochastic matrix where columns express non-zero (but not necessarily uniform) transition probabilities in some strongly connected graph is irreducible.

Definition 13.5: Every $n \times n$ matrix **M** of non-negative real numbers gives rise to a directed graph $G_{\mathbf{M}}$ that has *n* vertices and an edge $v_i \rightarrow v_j$ if and only if $\mathbf{M}_{ij} > 0$. **M** is irreducible if $G_{\mathbf{M}}$ is strongly connected.

Example 13.6: Any stochastic matrix where columns express non-zero (but not necessarily uniform) transition probabilities in some strongly connected graph is irreducible.

Theorem 13.7 (Perron–Frobenius Theorem): Consider a square matrix ${\bf M}$ of non-negative real numbers. If ${\bf M}$ is irreducible then

- M has an eigenvalue *r* that has the highest absolute value among all eigenvalues, and that is positive (*r* > 0),
- M has a right eigenvector v with eigenvalue r whose components are all positive.

Computing eigenvalue centrality

In many more general cases, the eigenvalue with the largest absolute value can be found by iterated matrix multiplication starting from any initial vector.

For common networks and stochastic matrices, this computation converges very quickly. It also works well using floating point arithmetic and allows for effective parallelisation.

Computing eigenvalue centrality

In many more general cases, the eigenvalue with the largest absolute value can be found by iterated matrix multiplication starting from any initial vector.

For common networks and stochastic matrices, this computation converges very quickly. It also works well using floating point arithmetic and allows for effective parallelisation.

Restriction: Eigenvector centrality requires the graph to be strongly connected, i.e.,

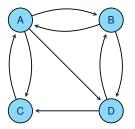
- contain no dead ends (vertices without outgoing edges), and
- contain no spider traps (cyclic structures with no path back to all nodes)

Intuitive explanation:

- Dead ends don't let a random walker continue. The weight of the node is not further propagated and therefore lost. Vertices with a path to a dead end likewise loose weight (in a stochastic matrix converging to 0).
- Spider traps will catch random walkers. Again, weight is drained from vertices with a path into the trap.

In both cases, iterative multiplication does not lead to a meaningful centrality measure.

More fun with matrix multiplication



Adjacency matrix:

$$\mathbf{M} = \begin{bmatrix} 0 & 1 & 1 & 0 \\ 1 & 0 & 0 & 1 \\ 1 & 0 & 0 & 1 \\ 1 & 1 & 0 & 0 \end{bmatrix}$$

(number of paths of length 1)

More fun with matrix multiplication

A	Matrix multiplication can be used to compute the number of paths between two nodes:			
	$\mathbf{MM} = \begin{bmatrix} 2 & 0 & 0 & 2 \\ 1 & 2 & 1 & 0 \\ 1 & 2 & 1 & 0 \\ 1 & 1 & 1 & 1 \end{bmatrix} $ (number of length-2 path	າຣ)		
Adjacency matrix:	$\begin{bmatrix} 1 & 2 & 1 & 0 \\ 1 & 1 & 1 & 1 \end{bmatrix}$			
$\mathbf{M} = \begin{bmatrix} 0 & 1 & 1 & 0 \\ 1 & 0 & 0 & 1 \\ 1 & 0 & 0 & 1 \\ 1 & 1 & 0 & 0 \end{bmatrix}$	$\mathbf{MMM} = \begin{bmatrix} 2 & 4 & 2 & 0 \\ 3 & 1 & 1 & 3 \\ 3 & 1 & 1 & 3 \\ 3 & 2 & 1 & 2 \end{bmatrix} $ (number of length-3 path)	ıs)		

(number of paths of length 1)

Katz centrality

Can we use path counting to compute centrality?

Idea: A node is central if many paths lead to it.

Katz centrality

Can we use path counting to compute centrality?

Idea: A node is central if many paths lead to it.

Problem: There can be an infinite number of (directed) paths in a graph with cycles.

Katz centrality

Can we use path counting to compute centrality?

Idea: A node is central if many paths lead to it.

Problem: There can be an infinite number of (directed) paths in a graph with cycles.

Solution: (Leo Katz, 1953) Penalize longer paths using (rapidly shrinking) powers of some attenuation factor $\alpha < 1$.

Definition 13.8: Given an $n \times n$ column-based adjacency matrix **M** and a real number $0 < \alpha < 1$, the (in-bound/receiving) Katz centrality of a node $i \le n$ is the result of the limit

 $\sum_{k\geq 1}\sum_{j=1}^n \alpha^k (\mathbf{M}^k)_{ij},$

i.e., sum of the α^k -weighted sums of the *i*-th row in matrix **M**^{*k*}.

Note: For this to work, the α must not be too large. Precisely, we should have $\alpha < 1/|r|$, where *r* is the eigenvalue of **M** with the largest absolute value.

Katz centrality: discussion

Katz overcomes some problems of pure eigenvector approaches:

- Dead ends do not drain all weight from the remaining graph (Katz centrality is meaningful on acyclic graphs)
- Spider traps do not drain all weight from the remaining graph (but they retain some centrality advantage)

Katz centrality: discussion

Katz overcomes some problems of pure eigenvector approaches:

- Dead ends do not drain all weight from the remaining graph (Katz centrality is meaningful on acyclic graphs)
- Spider traps do not drain all weight from the remaining graph (but they retain some centrality advantage)

The method is sensitive to the choice of the attenuation factor:

- Large values lead us to consider long paths, making results somewhat similar to eigenvector centrality.
- Small values focus on (very) short paths, making results more similar to in-degree centrality.

PageRank

A slightly different modification of eigenvector centrality was proposed by Sergey Brin and Larry Page when investigating centrality criteria for ranking Web pages in search results in 1996.

Goal: Address the limits of eigenvector centrality while keeping the idea of a random walker

PageRank

A slightly different modification of eigenvector centrality was proposed by Sergey Brin and Larry Page when investigating centrality criteria for ranking Web pages in search results in 1996.

Goal: Address the limits of eigenvector centrality while keeping the idea of a random walker

Approach:

- · Continue to consider random walks based on a stochastic transition matrix
- But also allow walkers to teleport to a random new location with some small probability 1β .

PageRank

A slightly different modification of eigenvector centrality was proposed by Sergey Brin and Larry Page when investigating centrality criteria for ranking Web pages in search results in 1996.

Goal: Address the limits of eigenvector centrality while keeping the idea of a random walker

Approach:

- · Continue to consider random walks based on a stochastic transition matrix
- But also allow walkers to teleport to a random new location with some small probability 1β .

Iterative computing scheme (PageRank with taxation):

 $\mathbf{v} := \beta \mathbf{M} \mathbf{v} + (1 - \beta) / N$

where β is the damping factor used for taxation, and N is the number of nodes.

PageRank in practice

Dampening factor: For Web search and similar applications, β is usually close to 0.85, but other domains have reported rather different factors to be optimal.

- A large dampening factor emphasises gains due to long paths, but suffers more strongly from the problems with pure eigenvector centrality (dead ends, spider traps)
- A small dampening factor reduces these problems, but leads to a more local perspective that ignores long paths.

PageRank in practice

Dampening factor: For Web search and similar applications, β is usually close to 0.85, but other domains have reported rather different factors to be optimal.

- A large dampening factor emphasises gains due to long paths, but suffers more strongly from the problems with pure eigenvector centrality (dead ends, spider traps)
- A small dampening factor reduces these problems, but leads to a more local perspective that ignores long paths.

Computation: The iterative computation often converges quickly (50 to 75 iterations suffice to compute PageRanks for the Web to the limits of double precision!).

The limit of the computation is the vector \mathbf{v} that satisfies the equation:

 $\beta \mathbf{M}\mathbf{v} + (1-\beta)/N = \mathbf{v}$

However, it is not feasible to solve this equation algebraically for large networks, so implementations mostly rely on (optimised, parallelised) iteration.

Markus Krötzsch, 18th Jan 2022

Page vs. Katz

We can see strong parallels between the two algorithms:

- Both are all-paths criteria based on the number of paths leading to a node
- Both use a parameter to reduce the impact of long paths

Page vs. Katz

We can see strong parallels between the two algorithms:

- Both are all-paths criteria based on the number of paths leading to a node
- Both use a parameter to reduce the impact of long paths

The main difference is that Katz propagates the full (discounted) weight to all successors of a node, whereas PageRank (like eigenvector centrality) splits the weight among all successors:

- Katz centrality: "A node is important if it is highly linked or if it is linked from other important nodes."
- PageRank: "A node is important if it is highly linked or if it is linked from other important nodes that do not link many other pages."

But maybe the most important difference is that one of the two has been famed as the secret of Google's success ...

Shortest paths

Closeness

Previous centrality measures emphasised numbers of (highly valued) paths, and considered all available paths (including cycles).

In some applications, it is more meaningful to consider shortest paths.

Closeness

Previous centrality measures emphasised numbers of (highly valued) paths, and considered all available paths (including cycles).

In some applications, it is more meaningful to consider shortest paths.

In a (strongly) connected (di)graph with N nodes, we can calculate the average distance of a node i to all other nodes (excluding itself) as

 $\frac{\sum_{j \neq i} \mathsf{dist}(i, j)}{N - 1}$

where dist(i, j) is the length of the shortest path from *i* to *j*.

Closeness

Previous centrality measures emphasised numbers of (highly valued) paths, and considered all available paths (including cycles).

In some applications, it is more meaningful to consider shortest paths.

In a (strongly) connected (di)graph with N nodes, we can calculate the average distance of a node i to all other nodes (excluding itself) as

 $\frac{\sum_{j \neq i} \operatorname{dist}(i, j)}{N - 1}$

where dist(i,j) is the length of the shortest path from *i* to *j*.

The corresponding centrality uses the inverse to assign higher values to nodes closer to the rest:

Definition 13.9: The closeness centrality of a node *i* in a strongly connected graph with *N* nodes is defined as $\frac{N-1}{\sum_{j \neq i} \operatorname{dist}(i,j)}$.

Closeness centrality

Limitations:

- Many networks have very small diameters, i.e., every node is rather close to every other node. This means that centrality scores are also close
- In particular, the most central node may not have a significant margin to other high-ranked nodes (which is different, e.g., in typical eigenvector results)
- Not defined for graphs that are not strongly connected ("infinite" distance to just one node would lead to centrality 0)

Closeness centrality

Limitations:

- Many networks have very small diameters, i.e., every node is rather close to every other node. This means that centrality scores are also close
- In particular, the most central node may not have a significant margin to other high-ranked nodes (which is different, e.g., in typical eigenvector results)
- Not defined for graphs that are not strongly connected ("infinite" distance to just one node would lead to centrality 0)

Possible solutions:

- Use closeness centrality on graphs where distance is more meaningful (e.g., closeness in a road network might indicate good locations for distribution centres)
- Restrict to largest strongly connected component (if very large and dominant) or assign a maximal *N*-step distance (rather than ∞) to unconnected nodes

Another approach to solve the problem with disconnected graphs is to modify computation:

Definition 13.10: The harmonic centrality of a node *i* in a strongly connected graph with *N* nodes is defined as $\sum_{j \neq i} \frac{1}{(N-1)\operatorname{dist}(i,j)}$.

Note: Nodes without a connecting path can be considered to have infinite distance. This only affects one term of the sum, not the whole result.

Idea: Measure how relevant a vertex is for mediating flows along short paths

Example 13.11: In a communication network (e.g., the Internet), some nodes (routers) can spy on more traffic than others, since they are on the best connection between more users.

We will therefore define centrality as follows:

"A node is important if it is on the shortest path between many pairs of other nodes."

Betweenness centrality

Definition 13.12: In a graph with N nodes, the betweenness centrality of a node k is given by the sum

$$\frac{1}{(N-1)(N-2)}\sum_{i\neq j, i\neq k, j\neq k}\frac{\mathsf{sp}_{ij}(k)}{\mathsf{sp}_{ij}}$$

where sp_{ij} is the number of shortest paths from *i* to *j*, and $sp_{ij}(k)$ is the number of such paths through *k*.

Notes:

- There might be several, partly overlapping shortest paths between *i* and *j*.
- (N − 1)(N − 2) is the number of pairs of distinct nodes *i* and *j* that are both unequal to *k*; this is a normalisation factor.
- High betweenness scores are achieved by the central nodes of star-shaped graphs; low scores occur, e.g., for dead ends (which are on no shortest path at all)

Betweenness: uses and limits

Betweenness is robustly applicable, but different from most other metrics, since nodes with high betweenness might be:

- connected to only few other nodes,
- far from more densely connected areas, and
- not directly or indirectly related to nodes of similarly high importance

 \sim application scenarios for betweenness are frequent, but completely different from scenarios where other metrics might be used.

Betweenness: uses and limits

Betweenness is robustly applicable, but different from most other metrics, since nodes with high betweenness might be:

- connected to only few other nodes,
- far from more densely connected areas, and
- not directly or indirectly related to nodes of similarly high importance

 \sim application scenarios for betweenness are frequent, but completely different from scenarios where other metrics might be used.

Implementation: this measure is calculated in the direct (laborious) way, iterating over all pairs of nodes and all shortest paths to compute the sum. This is usually cubic time, but can go down to quadratic for sparse graphs.

Overview of centrality criteria

- Degree centrality: "A node is important if it is highly linked."
- Eigenvalue centrality: "A node is important if it is linked from other important nodes."
- Katz centrality: "A node is important if it is highly linked or if it is linked from other important nodes."
- PageRank: "A node is important if it is highly linked or if it is linked from other important nodes that do not link many other pages."
- Closeness centrality: "A node is important if it is close to many other nodes."
- Betweenness centrality: "A node is important if it is on the shortest path between many pairs of other nodes."

Summary

Centrality criteria aim at identifying the most important vertices in a graph, based on graph structures

Eigenvalue centrality and related measures have been applied in a wide range of areas, notably Web search

Closeness and betweenness centrality evaluate the shortest paths for rather different results

What's next?

- Consultation
- Examinations